DEPARTMENT OF BUILDING & SAFETY



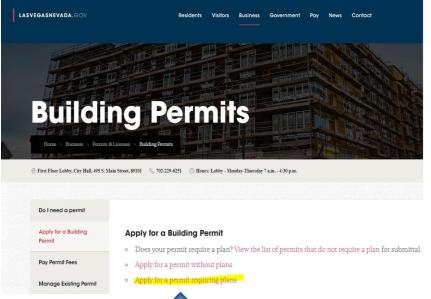
HOW TO APPLY FOR PERMITS WITH PLANS

www.LasVegasNevada.gov/BuildingPermits Phone: (702) 229-6251 Fax: (702) 382-1240

If at any time you need assistance, please call 702-229-6251 and press -0-

1. START AT OUR WEBSITE: LASVEGASNEVADA.GOV/DASHBOARD or click on this link:

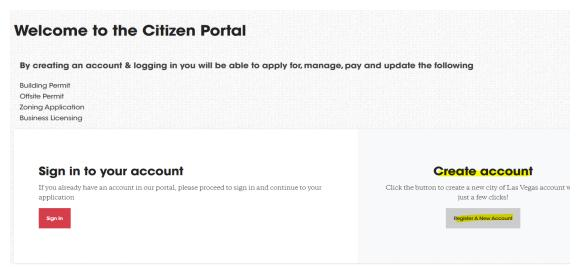
https://www.lasvegasnevada.gov/Dashboard - You MUST use Google Chrome



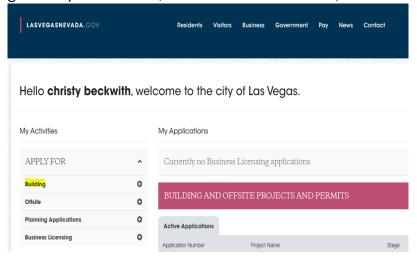
Click on "Apply for a permit requiring plans"



2. Sign up for an account and be sure to validate your email using Google Chrome. Once you have done that, you are able to start applying for permits after you sign in to your account.



3. After you sign-in to your account, on the left of the screen, select "Building"

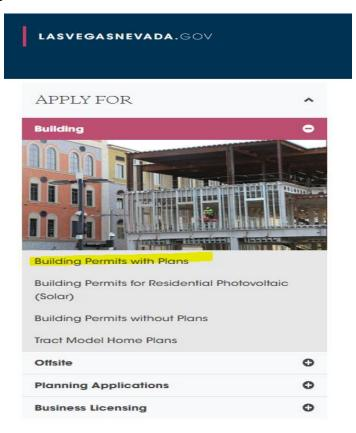


Before starting the online Permit process, please ensure that you have downloaded the appropriate Building Permit Application form and saved it on your computer.

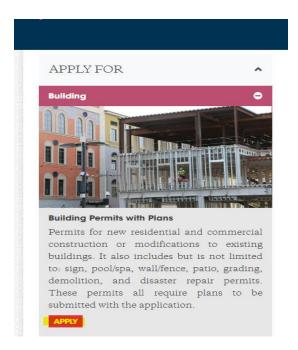
All applications can be found here:

https://www.lasvegasnevada.gov/Government/Departments/Building-Safety/Building-Safety-Resources

4. Next, select "Building Permits with Plans"

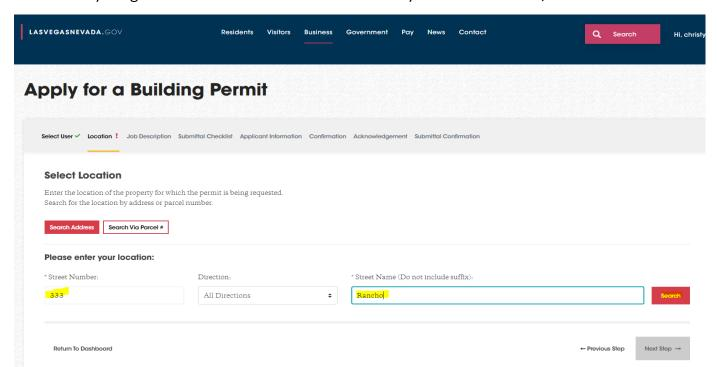


5. Next select "Apply"



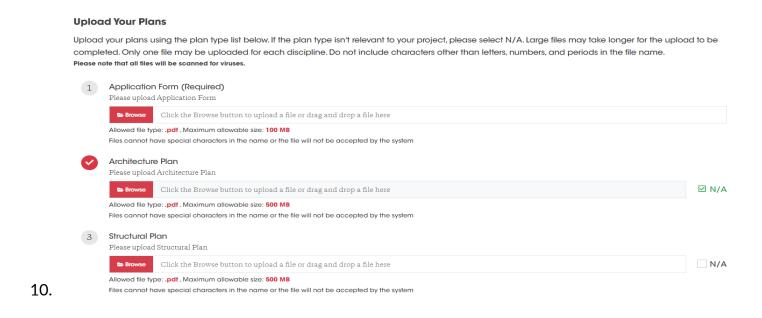
6. You are now ready to apply for your permit online!

Enter the address (the number and the street name must be entered in different fields. Do not enter anything in the middle field "Direction" as it may hinder the search).



- 7. Click verify address and if you have entered it correctly and it is in the City of Las Vegas jurisdiction it will find the address and you then click select and continue.
- 8. Now complete the required fields in the Application Form.

9. Upload the completed Application Form and all applicable plans for your permit and N/A all areas that are not applicable to your permit.



Lastly, you will pay \$55 Admin fee for your permit to enter the review queue. You will be notified via email as to the status of your permit.